

VTM114

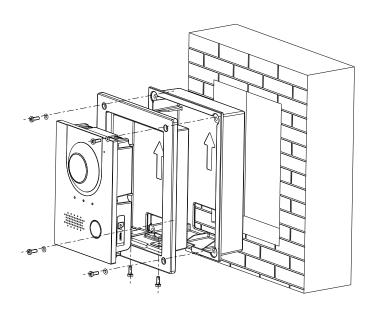
VTM114+Flush Mounted Box





- · Material: ADC12
- Dimensions(Front): 128.9mm×162.9mm×34.5mm(5.08"×6.42"×1.36")
- Dimensions(rear): 123.0mm×157.0mm×35.0mm (4.84"×6.18"×1.38")
- Wall Opening Dimensions: > 113.0mm×149.0mm×35.0mm (4.45"×5.87"×1.38") , < 123.0mm×157.0mm×35.0mm (4.84"×6.18"×1.38")

Installation



Step1 Install the mounting box rear cover in the wall.

Step2 Install VTO on the mounting box front cover.

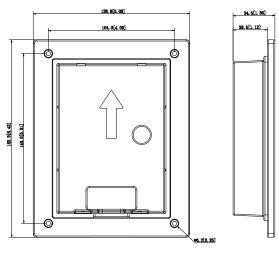
Step3 Fix the VTO to the mounting box front cover by screwing two M3×8 screws into the VTO from the bottom of the mounting box front cover.

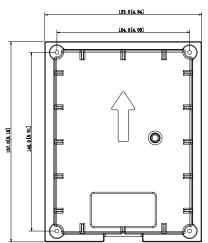
Step4 Put the mounting box front cover (with VTO) into the mounting box rear cover.

Step5 Put waterproof rings to the M3×8 screws.

Step6 Screw four M3×8 screws (with waterproof ring) into the mounting box front cover.

Dimensions (mm[inch])







Rev 001.001

alhua TECHNOLOGY RXXX